Voltage Derating Curve

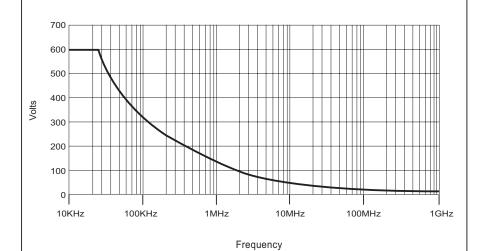


Fig.1

Made in Taiwan Version:HF-E0101A







Oscilloscope Probe Kit Model. CP-2100



Introduction

The CP-2100 is a passive high impedance oscilloscope probe designed and calibrated for use with instruments having an input impedance of 1 M Ω shunted by 20pF. However, it may be compensated for use with instruments having an input capacitance of 10 to 30pF.

The probe incorporates a three position slide switch in the head which selects attenuation of x1, x10 or a ground reference position.

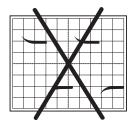
Safety Instructions

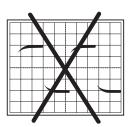
Review the following safety precautions to avoid injury and prevent damage to this product or any products connected to it.

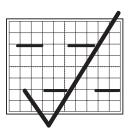
- To avoid potential hazards, use this product only as specified.
- The common terminal is at ground potential. Do not connect the common terminal to elevated voltages.
- Do not operate in an explosive atmosphere.
- Keep product surfaces clean and dry.
- If your probe requires cleaning, disconnect it from the instrument and clean it with mild detergent and water. Make sure the probe is completely dry before reconnecting it to the instrument.

Compensation Adjustment

The following adjustment is required whenever the probe is transferred from one oscilloscope or input channel to another. Connect the probe to the oscilloscope and select x10 position on the probe switch. Apply a 1KHz square wave to the probe tip, or connect to the cal socket on the oscilloscope to display a few cycles of the waveform and adjust the trimmer located in the BNC box for a flat topped square wave.







Specifications	
Position X10	
Attenuation Ratio Bandwidth Rise Time Input Resistance Input Capacitance Compensation Range	10:1 DC to 100MHz 3.5nS 10M Ω when used with oscilloscopes which have 1M Ω input. Approx. 13pF 10 to 30pF
Max. Input Voltage	600V CAT I, 300V CAT II (DC + peak AC) derating with frequency (see Fig.1)
Position REF	
Probe tip opened, oscillo	scope input grounded.
Position X1	
Attenuation Ratio Bandwidth Rise Time Input Resistance	1:1 DC to 6MHz 58nS 1MΩ (oscilloscope input resistance)

Attenuation Ratio	1:1
Bandwidth	DC to 6MHz
Rise Time	58nS
Input Resistance	1MΩ (oscilloscope input resistance)
Input Capacitance	56pF plus oscilloscope capacitance
Max. Input Voltage	300V CAT I, 150V CAT II (DC + peak AC)
	derating with frequency
Operating Temperature	0°C to 50°C
Humidity	85% RH or less (at 35°C)
Safety	Meets EN61010-031 CAT II
Cable Length	1.2 Meter

Accessories

Description	Part No
Channel Identifier Clip	PA-105
Sprung Hook	PA-106
Ground Lead	PA-107
Insulating Tip	PA-108
IC Tip	PF-902
Adjusting Tool	PF-903
Measuring Tip	PA-102
Sprung Earth Tip	PF-905